The Hardness and Approximation Algorithms for L-Diversity

Xiaokui Xiao Nanyang Technological University Singapore xkxiao@ntu.edu.sg Ke Yi Hong Kong University of Science and Technology Hong Kong yike@cse.ust.hk Yufei Tao Chinese University of Hong Kong Hong Kong taoyf@cse.cuhk.hk

ABSTRACT

The existing solutions to privacy preserving publication can be classified into the theoretical and heuristic categories. The former guarantees provably low information loss, whereas the latter incurs gigantic loss in the worst case, but is shown empirically to perform well on many real inputs. While numerous heuristic algorithms have been developed to satisfy advanced privacy principles such as *l*-diversity, *t*-closeness, etc., the theoretical category is currently limited to k-anonymity which is the earliest principle known to have severe vulnerability to privacy attacks. Motivated by this, we present the first theoretical study on *l*-diversity, a popular principle that is widely adopted in the literature. First, we show that optimal *l*-diverse generalization is NP-hard even when there are only 3 distinct sensitive values in the microdata. Then, an $(l \cdot d)$ approximation algorithm is developed, where d is the dimensionality of the underlying dataset. This is the first known algorithm with a non-trivial bound on information loss. Extensive experiments with real datasets validate the effectiveness and efficiency of proposed solution.

1. INTRODUCTION

Privacy preserving publication has become an active topic in databases. An important problem is the prevention of *linking attacks* [38,43]. To explain this threat, assume that a hospital releases the patients' details in Table 1, called the *microdata*, to medical researchers. *Disease* is a *sensitive attribute* (SA) because a patient's disease is regarded as her/his privacy. Attribute *Name* is *not* part of the table, but it will be used to facilitate tuple referencing. Consider an adversary that knows (i) the age (< 30), gender (M) and education level (bachelor) of Calvin, and (ii) Calvin has a record in the microdata. Thus, s/he easily finds out that Tuple 3 is Calvin's record and hence, Calvin contracted pneumonia.

In the above attack, columns *Age*, *Gender*, and *Education* are *quasi-identifier* (QI) attributes because they can be combined to reveal an individual's identity. The cause of privacy leakage is that an individual (e.g., Calvin) may have a unique set of QI values. A common approach for fixing this problem is *generalization*, which partitions the microdata into *QI-groups*, and then, converts the QI

Copyright 2010 ACM 978-1-60558-945-9/10/0003 ...\$10.00

Tuple ID (Name)	Age	Gender	Education	Disease
1 (Adam)	< 30	M	Master	HIV
2 (Bob)	< 30	М	Master	HIV
3 (Calvin)	< 30	М	Bachelor	pneumonia
4 (Danny)	[30, 50)	М	Bachelor	bronchitis
5 (Eva)	[30, 50)	F	Bachelor	pneumonia
6 (Fiona)	[30, 50)	F	Bachelor	bronchitis
7 (Ginny)	[30, 50)	F	Bachelor	bronchitis
8 (Helen)	[30, 50)	F	Bachelor	pneumonia
9 (Ivy)	≥ 50	F	High Sch.	dyspepsia
10 (Jane)	≥ 50	F	High Sch.	pneumonia

Table 1: The microdata

T-ID (Name)	Age	Gender	Education	Disease	
1 (Adam)	< 30	М	Master	HIV	OI group 1
2 (Bob)	< 30	М	Master	HIV	QI-group 1
3 (Calvin)	*	М	Bachelor	pneumonia	
4 (Danny)	*	М	Bachelor	bronchitis	$\mathcal{OI-group 2}$
5 (Eva)	[30, 50)	F	Bachelor	pneumonia)
6 (Fiona)	[30, 50)	F	Bachelor	bronchitis	QI-group 3
7 (Ginny)	[30, 50)	F	Bachelor	bronchitis	Qr-group 5
8 (Helen)	[30, 50)	F	Bachelor	pneumonia	J
9 (Ivy)	≥ 50	F	High Sch.	dyspepsia	QI-group 4
10 (Jane)	≥ 50	F	High Sch.	pneumonia	Jergroup

Table 2: 2-anonymous publication

values in each group to the same form, e.g., replaces distinct values on each QI attribute with stars. For example, Table 2 shows a generalization of Table 1, based on a partition of four QI-groups. Notice that, in the second QI-group, the ages of Tuples 3 and 4 have been *suppressed* into stars, since their original values are different.

A generalized table can be released if it satisfies an *anonymization principle*, which determines the quality of privacy protection. The earliest principle is *k*-*anonymity* [38, 43], which requires each QI-group to contain at least *k* tuples. As a result, each tuple carries the same QI values as at least k - 1 other tuples. For instance, Table 2 is 2-anonymous. Given this table, the adversary mentioned earlier cannot tell whether Tuple 3 or 4 belongs to Calvin.

Machanavajjhala et al. [31] observe that k-anonymity suffers from the *homogeneity problem*: a QI-group may have too many tuples with the same SA (sensitive attribute) value. For example, both tuples in the first QI-group of Table 2 have HIV. As a result, an adversary having the QI particulars of Adam (or Bob) can assert that Adam (Bob) has HIV, without having to identify the tuple owned by Adam (Bob). Note that the problem cannot be eliminated by increasing k, because k-anonymity places no constraint on the SA values in each QI-group.

The above problem has led to the development of numerous *SA*aware principles, which set forth conditions to be fulfilled by the SA values in each QI-group. Among the existing principles, *l*-

Permission to make digital or hard copies of all or part of this work for personal or classroom use is granted without fee provided that copies are not made or distributed for profit or commercial advantage and that copies bear this notice and the full citation on the first page. To copy otherwise, to republish, to post on servers or to redistribute to lists, requires prior specific permission and/or a fee.

EDBT 2010, March 22-26, 2010, Lausanne, Switzerland.

T-ID (Name)	Age	Gender	Education	Disease	
1 (Adam)	*	М	*	HIV)
2 (Bob)	*	М	*	HIV	QI-group 1
3 (Calvin)	*	М	*	pneumonia	QI-group I
4 (Danny)	*	М	*	bronchitis	J
5 (Eva)	[30, 50)	F	Bachelor	pneumonia)
6 (Fiona)	[30, 50)	F	Bachelor	bronchitis	QI-group 2
7 (Ginny)	[30, 50)	F	Bachelor	bronchitis	QI-group 2
8 (Helen)	[30, 50)	F	Bachelor	pneumonia	J
9 (Ivy)	≥ 50	F	High Sch.	dyspepsia	QI-group 3
10 (Jane)	≥ 50	F	High Sch.	pneumonia	J QI-group 5

Table 3: 2-diverse publication

diversity [31] is the most widely deployed [16, 23, 31, 46, 47, 49], due to its simplicity and good privacy guarantee. Specifically, this principle demands¹ that, in each QI-group, at most 1/l of its tuples can have an identical SA value. Table 3 demonstrates a 2-diverse generalization of Table 1. It can be easily verified that, in each QIgroup, the frequency of each SA value is at most 50%. Thus, even if an adversary figures out the QI-group containing the record of an individual, s/he can determine the real SA value of the individual with no more than 50% confidence.

1.1 Theory Stops at k-anonymity

The goal of privacy preserving publication is to minimize the information loss (e.g., the number of stars used in Tables 2 and 3) in enforcing the selected anonymization principle. The existing solution can be divided into two categories: *theoretical* and *heuristic*. The former develops algorithms with *worst-case* performance bounds. The latter, on the other hand, designs algorithms that work well on many real datasets, but may have very poor performance (i.e., incur gigantic information loss) on "unfriendly" inputs.

We notice that, in terms of privacy protection, the theoretical category significantly lags behind its heuristic counterpart. As reviewed in Section 2, many heuristic algorithms exist for various SA-aware principles that ensure strong privacy preservation. However, as surveyed next, all the theoretical results concern with only k-anonymity, and none of them deals with SA-aware principles. In other words, currently all the theoretical algorithms suffer from the homogeneity problem mentioned earlier, and thus, are weak in privacy guarantees. Note that, this drawback also reduces the practical usefulness of their nice bounds of information loss, because a publisher puts privacy at a higher priority than utility.

In the theoretical category, Meyerson and Williams [33] are the first to establish the complexity of optimal k-anonymity, by showing that it is NP-hard to compute a k-anonymous table that contains the minimum number of stars (i.e., suppressed values). They also provide a $O(k \log k)$ -approximation algorithm. Aggarwal et al. [5] offer a stronger NP-hardness proof that requires a smaller domain of the QI attributes. They also improve the approximation ratio to O(k). Park and Shim [35] enhance the ratio further to $O(\log k)$. It should be noted that, the algorithms in [33, 35] have running time exponential in k, while the running time of the algorithm in [5] is a polynomial of k and n. Du et al. [13] consider the case when the generalized table is produced not by replacing QI values with stars, but by applying multi-dimensional generalization (see Section 2). They show that enforcing k-anonymity in this setting is still NP-hard, and give an O(d) approximation algorithm, where d is the number of QI attributes. Aggarwal et al. [4] propose clustering-based generalization, prove the NP-hardness of k-anonymity (in [4], k is replaced by r), and provide constant approximation solutions.

1.2 Our Results

This paper presents the first theoretical study on l-diverse anonymization. In particular, we consider that the microdata is anonymized by suppressing QI values, and we aim at achieving l-diversity with the minimum number of stars. At first glance, a simple reduction from k-anonymity seems to establish the NPhardness of l-diversity. Specifically, given a table where no two tuples have the same SA value, the optimal l-diversity generalization is also the optimal "l-anonymity" generalization. Hence, if there was an optimal l-diverse algorithm that runs in polynomial time, the same algorithm can efficiently solve optimal k-anonymity as well, which contradicts the NP-hardness of optimal k-anonymity.

The previous reduction requires that the number m of distinct SA values is as large as the cardinality n of the microdata. Therefore, a natural question is whether optimal l-diversity can be settled in polynomial time if $m \ll n$, as is true in practice. In fact, the answer is apparently "yes" for m = 2, in which case the problem becomes bipartite matching (see Section 4), a well-known polynomial-time solvable problem. The first major contribution of our work is a proof showing that l-diversity is NP-hard as long as $m \geq 3$. Clearly, this result is much stronger than the hardness result from the earlier simple reduction. In fact, our result still holds even if the alphabet (i.e., the domain union of all attributes) has a size of only m + 1.

On the algorithm side, we propose a solution that ensures an approximation ratio of $l \cdot d$, where d is the the number of QI attributes in the microdata. This is the first algorithm on l-diversity with a non-trivial bound of information loss. Furthermore, our algorithm is also highly efficient – it runs in close-to-linear time. Although the $l \cdot d$ approximation ratio may trigger concerns about the usefulness of our technique in practice, we note that the actual performance of our algorithm is much better than the theoretical bounds. Specifically, our algorithm executes in three phases, and depending on the dataset characteristics, may finish in any phase. Termination in the first one results in a *d*-approximate solution, while termination at the second phase incurs at most $l \cdot d$ additional stars (with respect to the *d*-approximation). In any case, an $(l \cdot d)$ -approximate solution is guaranteed after the third phase. On the large set of datasets tested in our experiments, our algorithm always terminates before the third phase, thus achieving an approximation ratio of d. In addition, our algorithm can be further improved, when we combine it with a heuristic-based *l*-diversity solution. Empirical evaluation shows that, such a hybrid method significantly outperforms the existing *l*-diversity algorithms, in terms of the number of stars required in anonymization.

The rest of the paper is organized as follows. Section 2 surveys the previous work relevant to ours. Section 3 formally defines the problem. Section 4 establishes the hardness of the problem, while Section 5 presents our approximation algorithm and proves its quality guarantees. Section 6 experimentally evaluates the effectiveness and efficiency of the proposed technique. Finally, Section 7 concludes the paper with directions for future work.

2. RELATED WORK

The existing theoretical results on privacy preserving publication have been explained in Section 1.1. In the following, we focus on other approaches based on four categories.

Anonymization methodologies Most of the existing work on microdata publication adopts generalization to anonymize data. There

¹Precisely speaking, *l*-diversity requires each QI-group to have at least *l* well-represented values. There are different interpretations of "well-represented" [31]. The version discussed here is widely adopted in the literature [16, 45, 47].

T-ID (Name)	Age	Gender	Education	Disease	
1 (Adam)	<50	М	Bachelor or above	HIV)
2 (Bob)	<50	М	Bachelor or above	HIV	QI-group 1
3 (Calvin)	<50	М	Bachelor or above	pneumonia	Q1-group 1
4 (Danny)	<50	М	Bachelor or above	bronchitis	J
5 (Eva)	<50	F	Bachelor or above	pneumonia)
6 (Fiona)	<50	F	Bachelor or above	bronchitis	QI-group 2
7 (Ginny)	<50	F	Bachelor or above	bronchitis	Q1 group 2
8 (Helen)	<50	F	Bachelor or above	pneumonia	J
9 (Ivy)	≥ 50	F	High Sch. or below	dyspepsia	QI-group 3
10 (Jane)	≥ 50	F	High Sch. or below	pneumonia	J Q1 group 5

Table 4: Single-dimensional generalization

T-ID (Name)	Age	Gender	Education	Disease	
1 (Adam)	<50	М	Bachelor or above	HIV)
2 (Bob)	<50	М	Bachelor or above	HIV	QI-group 1
3 (Calvin)	<50	М	Bachelor or above	pneumonia	QI-group I
4 (Danny)	<50	М	Bachelor or above	bronchitis	J
5 (Eva)	[30, 50)	F	Bachelor	pneumonia)
6 (Fiona)	[30, 50)	F	Bachelor	bronchitis	OI-group 2
7 (Ginny)	[30, 50)	F	Bachelor	bronchitis	Q1-group 2
8 (Helen)	[30, 50)	F	Bachelor	pneumonia	J
9 (Ivy)	≥ 50	F	High Sch.	dyspepsia	QI-group 3
10 (Jane)	≥ 50	F	High Sch.	pneumonia	J

Table 5: Multi-dimensional generalization

exist three variations of generalization, namely, suppression [1], single-dimensional generalization [7, 15, 20, 46, 51], and multidimensional generalization [16, 27, 28]. Suppression replaces distinct OI values in each OI-group with stars, as demonstrated in Section 1. Single-dimensional generalization, on the other hand, divides the domain of each QI attribute into disjoint sub-domains, and maps each QI value in the microdata to the sub-domain that contains the value, i.e, it "coarsens" the domains of the QI attributes. For example, Table 4 illustrates a single-dimensional generalization of Table 1 that satisfies 2-diversity. In particular, the domain of Age (Education) is divided into two sub-domains, "<50" and ">50" ("High school or below" and "Bachelor or above"). Multidimensional generalization is an extension of single-dimensional generalization: it allows QI values to be mapped to overlapping sub-domains. For instance, Table 5 shows a 2-diverse multidimensional generalization of Table 1.

As multi-dimensional generalization imposes fewer constrains on how the QI values should be transformed, it can retain more information in the anonymized tables than suppression and singledimensional generalization. For example, it can be verified that each QI value in Table 5 is equally or more accurate than the corresponding value in Table 3 or 4. However, suppression and singledimensional generalization have a significant advantage over multidimensional generalization: the anonymized data they produce that can be directly used by off-the-shelf softwares (e.g., SAS [39], SPSS [40], Stata [41]) designed for microdata analysis. Specifically, tables with suppressed values can be processed as microdata with missing entries. On the other hand, any single-dimensional generalization can be treated as a microdata table defined over attributes with coarsened domains, i.e., all analysis on the data are performed by regarding each sub-domain of a QI attribute as a unit value.

In contrast, multi-dimensional generalization results in data that cannot be handled by existing softwares, due to the complex relationships among QI values represented by overlapping subdomains. To understand this, consider that a user wants to count the number of individuals in Table 5 with ages in [30, 50). In that case, the user has to take into account not only the tuples with an *Age* value [30, 50), but also those with a value "<50", which is non-trivial since it is difficult to decide how those tuples may contribute to the query result. In general, performing analysis (e.g., regression, classification) on overlapping sub-domains is highly complicated, and hence, is not supported by off-the-shelf statistical softwares. This explains why existing anonymization systems, like μ -Argus [18] and Datafly [42], adopt suppression and single-dimensional generalization instead of multi-dimensional generalization.

In summary, suppression and single-dimensional generalization are more preferable, if the data publisher aims to release data that can be easily used by ordinary users; otherwise, multi-dimensional generalization can be adopted. An interesting question is, how does suppression compare with single-dimensional generalization? To answer this question, in Section 6.2, we will experimentally evaluate our suppression algorithms against the existing singledimensional generalization methods.

Besides generalization, there also exists other methodologies for privacy preserving data publication. Kifer and Gehrke [23] propose *marginal publication*, which releases different projections of the microdata onto various sets of attributes. Xiao and Tao [47] advocate *anatomy* that publishes QI and SA values directly in separate tables. Aggarwal and Yu [3] design the *condensation method*, which releases only selected statistics about each QI-group. Rastogi et al. [36] employ the *perturbation* approach.

Anonymization principles Privacy protection must take into account the knowledge of adversaries. A common assumption is that an adversary has the precise QI values of all individuals in the microdata. Indeed, these values can be obtained, for example, by knowing a person or consulting an external source such as a voter registration list [43].

Under this assumption, both k-anonymity and l-diversity aim at preventing the accurate inference of individuals' SA values. Many other principles share this objective. (α, k) -anonymity [46] combines the previous two principles: each QI-group must have size k and at most α percent of its tuples can have the same SA value. *m-invariance* [49] is a stricter version of l-diversity, by dictating each group to have exactly m tuples with different SA values. The personalized approach [48] allows each individual to specify her/his own degree of privacy preservation. The above principles deal with categorical SAs, whereas (k, e)-anonymity [52] and tcloseness [29] support numerical ones. (k, e)-anonymity demands that each QI-group should have size at least k, and the largest and smallest SA values in a group must differ by at least e. t-closeness requires that the SA-distribution in each QI-group should not deviate from that of the whole microdata by more than t.

 δ -presence [34] assumes the same background knowledge as the earlier principles, but ensures a different type of privacy. It prevents an adversary from knowing whether an individual has a record in the microdata. (c, k)-safety [32] tackles stronger background knowledge. In addition to individuals' QI values, an adversary may have several pieces of *implicational knowledge*: "if person o_1 has sensitive value v_1 , then another person o_2 has sensitive value v_2 ". (c, k)-safety guarantees that, if an adversary has at most k pieces of such knowledge, s/he will not be able to infer any individual's SA value with a confidence higher than c. Achieving a similar purpose, the *skyline privacy* [10] guards against an extra type of knowledge. Namely, an adversary may have already known the sensitive values of some individuals before inspecting the published contents.

Generalization algorithms Numerous heuristic algorithms have been developed to compute generalization with small information loss. Although with no provably good worst-case quality or complexity guarantees, these algorithms are general, since they can be applied to many of the anonymization principles reviewed earlier, and work with both numerical and categorical domains. Specifically, a genetic algorithm is developed in [20], and the branch-andbound paradigm is employed on a set-enumeration tree in [7, 30]. Top-down and bottom-up algorithms are presented in [15, 51], and the method in [26] borrows ideas from frequent item set mining. While all the above algorithms adopt single-dimensional generalization, there also exist several multi-dimensional generalization methods. In [27], an algorithm is developed based on a partitioning approach reminiscent of kd-trees. This algorithm is further improved in [28] to optimize anonymized data for given workloads. In [16], space filling curves are leveraged to facilitate generalization, and the work of [19] draws an analogy between spatial indexing and generalization. As shown in [45], the previous algorithms may suffer from *minimality attacks*, which can be avoided by introducing some randomization.

Anonymity in other contexts The earlier discussion focuses on data publication, whereas anonymity issues arise in many other environments. Some examples include anonymized surveying [6,14], statistical databases [9], cryptographic computing [21], access control [8], and so on.

3. PROBLEM DEFINITIONS

Let \mathcal{T} be the raw microdata table, which has d quasi-identifier (QI) attributes $A_1, ..., A_d$, and a sensitive attribute (SA) B. Here, d is the *dimensionality* of \mathcal{T} , and all attributes are categorical. Given a tuple $t \in \mathcal{T}$, we employ $t[A_i]$ to denote its *i*-th $(1 \le i \le d)$ QI value, and t[B] its sensitive value. Use n to represent the cardinality of \mathcal{T} , and m to represent the number of distinct sensitive values in \mathcal{T} . Without loss of generality we assume that all SA values are from the integer domain $[m] = \{1, \ldots, m\}$.

As in most pervious work on theoretical generalization algorithms, we assume that \mathcal{T} is anonymized with suppression, which can be formally defined based on the concept of *partition*. Specifically, a partition P of \mathcal{T} includes disjoint subsets of \mathcal{T} whose union equals \mathcal{T} . We refer to each subset as a *QI-group*. P determines an anonymization \mathcal{T}^* of \mathcal{T} , where all tuples in the same QI-group carry the same QI values, as shown next.

DEFINITION 1 (GENERALIZATION). A partition P of \mathcal{T} defines a *generalization* \mathcal{T}^* of \mathcal{T} as follows. For each QI-group in P, if all the tuples in the group have the same value on A_i ($i \in [1, d]$), then they keep this value in \mathcal{T}^* ; otherwise, their A_i values are replaced with '*'. All tuples in \mathcal{T} retain their SA values in \mathcal{T}^* .

For example, Table 2 (or 3) is a generalization of Table 1 determined by a partition with 4 (3) QI-groups. As long as one QI value of a tuple is changed to a star, we say that this tuple has been *suppressed*.

DEFINITION 2 (*l*-DIVERSITY). Given an integer *l*, a set *S* of tuples is *l*-eligible if at most |S|/l of the tuples have an identical SA value. A generalization \mathcal{T}^* is *l*-diverse if each QI-group is *l*-eligible.

We are ready to define the problem of optimal l-diverse generalization.

PROBLEM 1 (STAR MINIMIZATION). Given a microdata table T and an integer l, find an optimal l-diverse generalization of T that has the smallest number of stars.

Note that there may be multiple optimal solutions with the same number of stars. An important property of *l*-diversity is *monotonic-ity*:

LEMMA 1 ([31]). Let S_1 and S_2 be two disjoint sets of tuples. If both of them are *l*-eligible, then so is $S_1 \cup S_2$.

As an immediate corollary, Problem 1 has a solution if and only if \mathcal{T} itself is *l*-eligible, i.e., at most $|\mathcal{T}|/l$ tuples of \mathcal{T} carry the same sensitive value. In the following, we focus on only such microdata tables. It follows that $m \geq l$, where *m* is the number of distinct sensitive values in \mathcal{T} , as mentioned before.

A close companion of star minimization (Problem 1) is *tuple minimization*:

PROBLEM 2 (TUPLE MINIMIZATION). Given a microdata table \mathcal{T} and an integer l, find an optimal l-diverse generalization of \mathcal{T}^* that suppresses the least number of tuples.

For instance, in Table 3, the amount of information loss is 8 (stars) in Problem 1, but 4 (tuples) in Problem 2. Tuple minimization is different from star minimization because suppressing various tuples may require different numbers of stars. The following result builds a connection between the two problems.

LEMMA 2. A λ -approximate solution to Problem 2 is a $\lambda \cdot d$ -approximate solution to Problem 1.

PROOF. Let \mathcal{T}_1^* and \mathcal{T}_2^* be optimal solutions to Problems 1 and 2, respectively, and let \mathcal{T}_3^* be a λ -approximate solution to Problem 2. Use α_1 and β_1 to denote the number of stars and the number of tuples suppressed in \mathcal{T}_1^* , respectively. Define α_2, β_2 and α_3, β_3 in the same way for \mathcal{T}_2^* and \mathcal{T}_3^* , respectively. Since each suppressed tuple introduces between 1 and d stars, it holds that $\beta_i \leq \alpha_i \leq d \cdot \beta_i$ for i = 1, 2, 3. Hence, $\alpha_3 \leq d \cdot \beta_3 \leq \lambda \cdot d \cdot \beta_2 \leq \lambda \cdot d \cdot \beta_1 \leq \lambda \cdot d \cdot \alpha_1$.

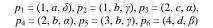
In the following sections, we will show that star minimization is NP-hard when $m \ge 3$, and then, approach this problem through tuple minimization.

4. HARDNESS OF STAR MINIMIZATION

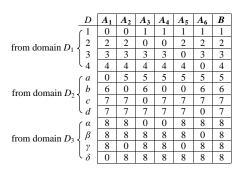
As discussed in Section 1.2, there exists a straightforward reduction from *l*-diversity to *k*-anonymity. This reduction, however, works only when the number *m* of distinct sensitive values in the microdata table \mathcal{T} equals the number of tuples in \mathcal{T} . It is natural to wonder, in the more realistic scenario $m \ll |\mathcal{T}|$, is star minimization (Problem 1) still NP-hard?

It is easy to observe a polynomial-time algorithm for m=2. In this case, since $l \leq m$, the value of l must be 2 (l = 1 is useless for anonymization). Let S_1 (S_2) be the set of tuples having the first (second) SA value. Thus, $|S_1| = |S_2| = |\mathcal{T}|/2$; otherwise, \mathcal{T} is not 2-eligible and Problem 1 has no solution. Then, there exists an 2-diverse optimal generalization where each QI-group has 2 tuples, since any 2-diverse QI-group of \mathcal{T} with more than 2 tuples can be divided into smaller 2-diverse QI-groups, without increasing the number of stars in generalization. Finding this generalization is an instance of bipartite matching. Specifically, we create a bipartite graph by treating S_1 and S_2 as sets of vertices. Draw an edge between each pair $(t_1, t_2) \in S_1 \times S_2$. The edge has a weight equal to the number of stars needed to generalize t_1 and t_2 into the same form. No edge exists between vertices from the same set. An optimal 2-diverse generalization corresponds to a minimum perfect matching between S_1 and S_2 , which can be found in $O(|\mathcal{T}|^3)$ time [24].

The above observation has also another implication. In [46], the authors prove that (α, k) -anonymity (explained in Section 2) is NP-hard. They do so by showing that (0.5, k)-anonymity is NP-hard.







(b) The constructed table T (m = 8)

Figure 1: Illustration of reduction

Recall that (0.5, k)-anonymity is essentially the combination of kanonymity and 2-diversity. Intuitively, the hardness of (0.5, k)anonymity stems from the difficulty of k-anonymity. Indeed, the proof in [46] no longer holds, when k-anonymity is not required.

Next, first assuming l = 3, we establish the NP-hardness of star minimization for any $m \ge l$. Later, we will extend the analysis to any l > 3. Our derivation is based on a reduction from a classical NP-hard problem 3-dimensional matching (3DM) [22]. Specifically, let D_1 , D_2 , D_3 be three dimensions with disjoint domains, and these domains are equally large: $|D_1| = |D_2| = |D_3| = n$. The input is a set S of $d \ge n$ distinct 3D points $p_1, ..., p_d$ in the space $D_1 \times D_2 \times D_3$. The goal of 3DM is to decide the existence of an $S' \subseteq S$ such that |S'| = n and no two points in S'share the same coordinate on any dimension. For example, assume $D_1 = \{1, 2, 3, 4\}, D_2 = \{a, b, c, d\}$, and $D_3 = \{\alpha, \beta, \gamma, \delta\}$, and a set S of 6 points in Figure 1a. Then, the result of 3DM is "yes": a solution S' can be $\{p_1, p_3, p_5, p_6\}$.

Let $v_1, ..., v_n$ be the values in $D_1, v_{n+1}, ..., v_{2n}$ be the values in D_2 , and $v_{2n+1}, ..., v_{3n}$ be the values in D_3 . We construct a microdata table \mathcal{T} from S. Specifically, \mathcal{T} has

- a sensitive attribute *B*;
- d QI attributes A₁, A₂, ..., A_d, where A_i (1 ≤ i ≤ d) corresponds to the *i*-th point p_i in S;
- 3n rows, where the *j*-th $(1 \le j \le 3n)$ row corresponds to v_j .

The rows in \mathcal{T} are constructed as follows. Let t be the j-th $(1 \leq j \leq 3n)$ row of \mathcal{T} . We first select a positive integer u according to the value of j (details to be clarified shortly). Then, we set the SA value of t to u, i.e., t[B] = u. After that, for each $i \in [1, d]$, we set $t[A_i]$ to 0 if v_j is a coordinate of point $p_i \in S$, or u otherwise. Because each p_i has three coordinates, the following property of \mathcal{T} holds.

PROPERTY 1. For any $i \in [1, d]$, there exist exactly 3 rows in T that have value 0 on A_i .

The value of u is chosen in a way that ensures another two properties of \mathcal{T} . First, \mathcal{T} should contain m ($m \leq 3n$) distinct SA values, namely, 1, 2, ..., m. Second, for any $i, j \in [1, 3n]$, if v_i and v_j belong to different domains (e.g., $v_i \in D_1$ and $v_j \in D_2$), the *i*-th and *j*-th rows in \mathcal{T} should have different SA values.

Specifically, we set u = j for any $j \in [1, m-2]$. When $j \in [m-1, 3n]$, we differentiate three cases according to the values of m and n:

- If m-1 > 2n, we let u = m-1 if $j \in [m-1, 3n-1]$, and u = m if j = 3n.
- If $2n \ge m-1 > n$, then u = m-1 if $j \in [m-1, 2n]$, and u = m if $j \in [2n+1, 3n]$.
- If $n \ge m-1$, we set (i) u = m-2 if $j \in [m-1, n]$, (ii) u = m-1 if $j \in [n+1, 2n]$, and (iii) u = m if $j \in [2n+1, 3n]$.

Figure 1b demonstrates the T built from the S in Figure 1a, when m = 8. For example, let t be the 7-th row (i.e., j = 7), which corresponds to value $c \in D_2$. Since j = 7, n = 4, and m = 8, we have $2n \ge m-1 > n$ and $j \in [m-1, 2n]$. Hence, u = m-1 = 7. $t[A_3]$ equals 0, because c is the second coordinate of $p_3 \in S$. t has 7 on other QI attributes because c is not the 2nd coordinate of any other point in S.

Let \mathcal{T}^* be any 3-diverse generalization of \mathcal{T} . We say that a QIgroup Q in \mathcal{T}^* is *futile* if all the QI values in Q are stars (i.e., Qretains no QI information at all). Otherwise, Q is *useful*. \mathcal{T}^* have several properties.

PROPERTY 2. If a QI-group Q in \mathcal{T}^* is useful, then all non-star QI values in Q must be 0.

PROOF. Consider any $i \in [1, d]$, such that Q has no star on A_i after generalization. Then, before generalization, all tuples in Q should have the same value on A_i . Let this value be x. By the way \mathcal{T} is constructed, if $x \neq 0$, all tuples in Q should have an SA value x, which contradicts the assumption that Q is 3-eligible. Therefore, x = 0 holds. \Box

PROPERTY 3. Any useful QI-group Q in \mathcal{T}^* contains (i) exactly three tuples, (ii) 3(d-1) stars, and (iii) 3 zeros.

PROOF. Let h be the number of tuples in Q. Since Q is useful, there exists $i \in [1, d]$, such that all tuples in Q have value 0 on A_i (see Property 2). By Property 1, there exist only three tuples in Tthat have value 0 on A_i . Hence, $h \leq 3$. On the other hand, because Q is 3-eligible, $h \geq 3$. Therefore, Q contains exactly three tuples.

Consider that, before generalization, Q contains three rows t_a , t_b , and t_c $(a, b, c \in [1, 3n])$ in \mathcal{T} . Assume on the contrary that there exists $y \in [1, d], y \neq i$, such that Q has no star on A_y . Recall that, the *j*-th $(j \in [1, 3n])$ row in \mathcal{T} has value 0 on A_i (A_y) , if and only if v_j is a coordinate of p_i (p_y) . Thus, each of v_a , v_b , and v_c should appear in both p_i and p_y . This indicates that $p_i = p_y$, leading to a contradiction. Therefore, Q should have 0 on exactly one QI attribute. Since Q contains three tuples, the number of stars (zeros) in Q should be 3d - 3 (3).

PROPERTY 4. \mathcal{T}^* has at least 3n(d-1) stars.

PROOF. Let us analyze the number of non-star QI values in \mathcal{T}^* . Each non-star can come from only a useful QI-group. According to Property 3, each such group contains 3 non-star QI values. As \mathcal{T}^* has 3n rows and each useful QI-group has 3 rows, there can be at most n useful QI-groups. Therefore, the number of non-star QI values is at most 3n, and the property follows. \Box

LEMMA 3. The 3DM on S returns "yes", if and only if there is a 3-diverse generalization of T with 3n(d-1) stars.

PROOF. "Only-if direction": Without loss of generality, let $S' = \{p_1, ..., p_n\}$ be the solution of the 3DM. Then, we create *n* useful QI-groups $Q_1, ..., Q_n$, where Q_i $(1 \le i \le n)$ encloses the 3 tuples in \mathcal{T} whose values on attribute A_i are 0. By the way \mathcal{T} is constructed, each of the 3 tuples corresponds to a coordinate of p_i , and has a distinct SA value. Hence, Q_i is 3-eligible. Since the

points in S' do not share any coordinate, $Q_1, ..., Q_n$ are mutually disjoint, and hence, their union covers the entire \mathcal{T} (which has 3n tuples in total). Generalizing each Q_i $(1 \le i \le n)$ introduces 3(d-1) stars, leading to totally 3n(d-1) stars. The resulting generalization is 3-diverse.

"If direction": Let \mathcal{T}^* be a 3-diverse generalization with 3n(d - d)1) stars. According to Property 3, \mathcal{T}^* has exactly *n* QI-groups, and all of them are useful. Denote these groups as $Q_1, ..., Q_n$. Since each group contributes 3(d-1) stars, Q_x $(1 \le x \le n)$ has no star on exactly one QI-attribute A_i ($i \in [1, d]$). Let us call A_i the useful *QI-attribute* of Q_x . Assume that, before generalization, Q_x contains three rows t_a, t_b , and t_c $(a, b, c \in [1, 3n])$, where t_j denotes the *j*-th row in \mathcal{T} . Since $t_a[A_i] = t_b[A_i] = t_c[A_i] = 0$, according to the way \mathcal{T} is generated, v_a , v_b , and v_c should be the coordinates of p_i . We define p_i as the point in S corresponding to Q_x . Observe that, the useful QI attributes of any two QI-groups must be different, otherwise there exist at least six tuples in \mathcal{T} that have 0 on the same QI attribute, contradicting Property 1. Consequently, each QI-group should correspond to a distinct point in S. Without loss of generality, assume that p_i is the point corresponding to Q_i $(1 \leq j \leq n)$. Let $S' = \{p_1, ..., p_n\}$. Since each row in \mathcal{T} appears in exactly one QI-group, each coordinate in $D_1 \cup D_2 \cup D_3$ appears in exactly one point in S'. Therefore, S' is a solution to the 3DM.

Property 4 and Lemma 3 imply that we can decide whether S has a 3DM solution, by examining if an optimal 3-diverse generalization of \mathcal{T} has 3n(d-1) stars. Therefore, if we had an optimal polynomial-time *l*-diversity algorithm that works on all microdata tables with $m \in [l, |\mathcal{T}|]$, this algorithm would also solve 3DM in polynomial time.

Extending the above analysis in a straightforward manner, we can show that, for any l > 3, optimal *l*-diversity under the constraint $m \ge l$ is also NP-hard, through a reduction from *l*-dimensional matching [17]. Thus, we arrive at:

THEOREM 1. For any $m \ge l \ge 3$, optimal *l*-diverse generalization (Problem 1) is NP-hard.

We conclude this section by pointing out that our proof requires only an alphabet (i.e., the union of the domains of all attributes in the microdata) of size m + 1. For example, in Figure 1, m = 8 and T has 9 different values 0, 1, ..., 8.

5. TUPLE MINIMIZATION

This section tackles tuple minimization (Problem 2), and presents an algorithm with an approximation ratio of l. By Lemma 2, it leads to an $(l \cdot d)$ -approximation for star minimization, resulting in the first *l*-diversity algorithm with a non-trivial worst-case bound on information loss. Furthermore, this algorithm leverages several novel heuristics that work fairly well in practice, and usually produce a solution with a much better quality than the upper bound.

5.1 Algorithm Overview

Since our goal is to minimize the number of tuples suppressed, we can redefine the problem as the following. Suppose that the microdata \mathcal{T} is partitioned into *s* QI-groups Q_1, \ldots, Q_s , where tuples in the same QI-group have the same value on every QI attribute. The problem is to remove the minimum number of tuples from Q_1, \ldots, Q_s , such that: (a) all QI-groups are *l*-eligible, and (b) the set of all removed tuples is *l*-eligible. We denote the set of removed tuples by R, and these tuples will correspond to the suppressed tuples. We refer to R as the *residue set*. Since switching tuples with the same QI and SA values will not change the quality of the solution, in the following we will not distinguish such tuples. In this manner, the QI-groups and R are effectively considered as multisets.

Initially R is empty. Throughout the algorithm, tuples are only moved to R but never taken back. We follow different rules to pick tuples to remove in the three phases of the algorithm. In the first phase, we will make sure that condition (a) above is satisfied. If condition (b) is also met, the algorithm immediately terminates. Otherwise in phase two, we try to do an "easy fix" of the problem by removing some more tuples from the QI-groups without violating condition (a). If at any time during phase two condition (b) is met, the algorithm ends, or else we proceed to phase three. In the last phase, we do an "overhaul" in order to satisfy condition (b) by removing tuples in large batches. Before giving the details for each phase below, we point out that approximations are introduced in succession: If the algorithm terminates during the first phase, then the returned solution is guaranteed to be optimal; if the algorithm ends in phase two, only an additive error of l-1 is introduced; only in phase three may we encounter a multiplicative error of l.

Sections 5.2-5.4 describe the conceptual procedures of the three phases respectively, and analyze their theoretical guarantees. We defer the running time discussion to Section 5.5.

5.2 Phase One

For a QI-group Q and an SA value v, denote the number of tuples in Q with SA value v by h(Q, v). We call the SA value with the most tuples the *pillar SA value*, or simply the *pillar*. The number of tuples in the pillar is called the *pillar height* of Q, denoted by $h(Q) = \max_v h(Q, v)$. Note that there could be more than one pillar in a QI-group. These terms are similarly defined on the set of removed tuples R.

Algorithm The rule of phase one is simple: for each QI-group, repeatedly remove one tuple from its pillar until the QI-group is *l*-eligible. If there is more than one pillar, the choice can be arbitrary. Note that although we break ties arbitrarily, the end result is unique, the reason being the following. When there are more than one pillar in the QI-group that is still not *l*-eligible, removing a tuple from any of the pillars will not decrease the pillar height, and hence the QI-group will not become *l*-eligible after the removal. Only after all pillars have lost one tuple does the QI-group have a chance of becoming *l*-eligible. In other words, no matter what order is taken, we will eventually remove one tuple from each pillar.

At the end of phase one, we check if R is *l*-eligible, i.e.,

$$|R| \ge l \cdot h(R). \tag{1}$$

If (1) holds, then the algorithm terminates; otherwise we proceed to phase two.

Consider the example in Table 1 with l = 2. Initially we have 4 QI-groups: $\{1, 2\}, \{3\}, \{4\}, \{5, 6, 7, 8\}, \{9, 10\}$. After phase one, the first three QI-groups are completely eliminated, and the other two QI-groups remain unchanged. The set R of removed tuples have the following (multi)set of SA values: {HIV, HIV, pneumonia, bronchitis}. In this case R is already l-eligible and thus the whole algorithm terminates. However, if we are not so lucky, we need to go to phase two.

Analysis Let $\dot{Q}_1, \ldots, \dot{Q}_s$ be the QI-groups at the end of phase one, and \dot{R} the set of removed tuples. If (1) holds after phase one, then $(\dot{Q}_1, \ldots, \dot{Q}_s, \dot{R})$ must be an optimal solution. In fact, we can prove a stronger result.

LEMMA 4. For any $1 \le i \le s$ and any subset Q'_i of Q_i that is *l*-eligible, $h(Q'_i, v) \le h(\dot{Q}_i, v)$ for all SA values v.

The proofs for the rest of the paper can be found in [50]. Based on Lemma 4, we prove the following corollary.

COROLLARY 1. If the algorithm terminates after phase one, then $(\dot{Q}_1, \ldots, \dot{Q}_s, \dot{R})$ is an optimal solution.

Let OPT be the number of tuples in R in the optimal solution. The following lower bound on OPT is another easy corollary of Lemma 4 that will be useful later on.

Corollary 2. $OPT \ge l \cdot h(\dot{R})$.

5.3 Phase Two

In phase two, we try to increase |R| while keeping h(R) unchanged by removing tuples from the QI-groups while maintaining their *l*-eligibility. We continue the process until Inequality (1) is satisfied, or no more tuples can be removed.

Before describing the phase two algorithm we need some more terminology. We know that $|Q| \ge l \cdot h(Q)$ for any QI-group Q at the end of phase one. We say that Q is *thin* if $|Q| = l \cdot h(Q)$, and *fat* if $|Q| \ge l \cdot h(Q) + 1$. If Q has one or more pillars that are also the pillars of R, then Q is a *conflicting* QI-group; these pillars are the *conflicting pillars* of Q. If Q is both thin and conflicting, it is said to be *dead*; otherwise it is *alive*. Intuitively, a dead QI-group cannot lose any more tuples without either increasing h(R) or violating its own l-eligibility. An SA value v is *alive* if there exists at least one alive QI-group Q such that h(Q, v) > 0.

Algorithm Phase two proceeds iteratively as follows. In each iteration, we pick an alive SA value v such that h(R, v) is minimized, i.e., v is the least frequent alive SA value in R. When there are multiple such SA values, we pick one arbitrarily. If there is no alive SA value, then phase two cannot solve the problem and we enter phase three. Otherwise, we go to the QI-group Q where h(Q, v) > 0; again the choice is arbitrary if there is more than one option. There are two cases: If Q is fat, then we simply remove a tuple from Q with SA value v, decrementing h(Q, v) while incrementing h(R, v). If Q is thin, then by definition it must be non-conflicting, so we remove a tuple from each of Q's pillars. Note that this may or may not increase h(R, v). This iteration now ends. If at this time R becomes l-eligible, the whole algorithm terminates; otherwise a new iteration starts.

Consider the following example with m = 5 SA values, s = 3 QI-groups, l = 3, and $Q_1 = (3, 1, 1, 2, 3), Q_2 =$ $(0, 2, 2, 4, 4), Q_3 = (4, 4, 0, 0, 0)$ before phase one. (For notational simplicity we use the vector presentation for multisets. For instance, (3,1,1,2,3) means there are three tuples with SA value 1, one tuple with SA value 2 and 3 respectively, two and three tuples with SA values 4 and 5 respectively.) In phase one, Q_1 and Q_2 do not change, while all tuples of Q_3 are removed. Thus at the end of phase one the status is $Q_1 = (3, 1, 1, 2, 3), Q_2 =$ (0, 2, 2, 4, 4), R = (4, 4, 0, 0, 0). Now phase two starts. In the first iteration, there are five alive SA values: 1, 2, 3, 4, and 5. Suppose we pick v = 3. Note that both Q_1 and Q_2 can give a 3 to R, and the choice can be arbitrary. Say we remove a 3 from Q_1 , changing the status to $Q_1 = (3, 1, 0, 2, 3), Q_2 =$ (0, 2, 2, 4, 4), R = (4, 4, 1, 0, 0). Now Q_1 is dead, since it is both thin and conflicting (the conflicting pillar is 1). In the second iteration, still 3, 4, 5 are all alive SA values, but since 4 and 5 have the minimum h(R, v), we pick one of them arbitrarily, say 4. Q_2 now is the only alive QI-group: it is thin but nonconflicting. So we remove a 4 and a 5 together, changing the status to $Q_1 = (3, 1, 0, 2, 3), Q_2 = (0, 2, 2, 3, 3), R = (4, 4, 1, 1, 1)$. In the third iteration, 3, 4, 5 are all possible choices, and Q_2 is fat.

Say we remove a 3, which results in $Q_1 = (3, 1, 0, 2, 3), Q_2 = (0, 2, 1, 3, 3), R = (4, 4, 2, 1, 1)$. At this point R has become *l*-eligible, and the algorithm terminates.

Analysis Let $\ddot{Q}_1, \ldots, \ddot{Q}_s, \ddot{R}$ be the status at the end of phase two. We first prove that h(R) does not increase in this phase, that is:

LEMMA 5.
$$h(R) = h(R)$$
.

In general, \ddot{R} may not be *l*-eligible. However, if it is, then the following guarantee holds.

LEMMA 6. If the algorithm terminates during phase two, then $|\ddot{R}| \leq l \cdot h(\dot{R}) + l - 1$.

By combining Corollary 2 and Lemma 6, we have the following result.

COROLLARY 3. If the algorithm terminates during phase two, then it returns a solution such that $|\ddot{R}| \leq OPT + l - 1$.

It is clear that all QI-groups are dead after phase two (unless the algorithm terminates). In this case, the following property holds, which will be useful later on.

LEMMA 7. If Q_1, \ldots, Q_s are all dead and R is not *l*-eligible, then for any pillar p of R, there exists some Q_i such that p is not a conflicting pillar of Q_i .

The following corollary follows from Lemma 7.

COROLLARY 4. If the algorithm does not terminate after phase two, then \ddot{R} has at least two pillars.

The result above implies that for the special case l = 2, the algorithm always terminates during the first two phases.

THEOREM 2. For l = 2, our algorithm always solves the tuple minimization problem during the first two phases with a solution $|\ddot{R}| \leq OPT + 1$.

5.4 Phase Three

In most cases the algorithm will stop in the first two phases. However, on some "hard" inputs we will have to resort to phase three. In the output from phase two, all QI-groups are thin and conflicting, and still $|R| < l \cdot h(R)$. The failure of phase two suggests that in order to satisfy Inequality (1), we cannot just increase |R|. We need to increase both |R| and h(R), but in a careful way such that the amount of increase in |R| is more than l times the increase in h(R), so that eventually the gap between |R| and $l \cdot h(R)$ can be closed.

Algorithm The third phase proceeds in rounds, each consisting of two steps. In the first step, we pick a subset S of QI-groups, and remove one tuple from each of their pillars. This increases h(R) but also (possibly) makes these QI-groups fat. Meanwhile, since certain pillars of R might have disappeared after this step, some other QI-groups may switch from conflicting to non-conflicting. More precisely, a greedy algorithm is used to decide S. Initially we set P to be the set of pillars of R. For a QI-group Q, let C(Q) be the set of conflicting pillars of Q. The greedy algorithm iteratively does the following. As long as P is not empty, pick the QI-group Q that minimizes $|C(Q) \cap P|$, and then set $P \leftarrow P \cap C(Q)$. Note that here the problem is equivalent to SET COVER [11], i.e., we are using $\overline{C(Q)}$ as the "sets" to cover all the pillars of R, and this greedy algorithm is actually the same as the standard heuristic for SET COVER. In the second step, for each QI-group Q, if it has become alive after step one, then we keep removing tuples from Q until it becomes dead again, using the following simple rules: If Q is fat, remove a tuple from any SA value that is not a pillar of R. If Q is thin, then check if it is conflicting. If yes, then we are done with this QI-group; otherwise we remove a tuple from each of its pillars. If at any time R becomes *l*-eligible, the whole algorithm terminates. Note that if the algorithm does not terminate after a round, all QI-groups have become dead again.

The following is an example showing how phase three works. Suppose m = 5, s = 2, l = 4, and the status after phase two is $Q_1 = (3, 1, 2, 3, 3), Q_2 = (1, 3, 2, 3, 3), R = (4, 4, 4, 0, 0).$ Note that Q_1 and Q_2 are both thin and conflicting: Q_1 conflicts on 1 while Q_2 conflicts on 2. In step one of the first round, we pick QI-groups whose $\overline{C(Q)}$ together cover the pillars $\{1, 2, 3\}$ of R. As $\overline{C(Q_1)} = \{2, 3, 4, 5\}$ and $\overline{C(Q_2)} = \{1, 3, 4, 5\}$, the greedy algorithm chooses both Q_1 and Q_2 . Then we remove one tuple from each of the pillars of Q_1 and Q_2 , resulting in the following configuration: $Q_1 = (2, 1, 2, 2, 2), Q_2 = (1, 2, 2, 2, 2), R =$ (5, 5, 4, 2, 2). In step two, we first remove tuples from Q_1 until it becomes dead. As Q_1 is fat and SA values 3, 4, 5 are not a pillar of R, we can remove any tuple of those SA values from Q_1 . Suppose a 3 is removed, resulting in $Q_1 = (2, 1, 1, 2, 2), Q_2 =$ (1, 2, 2, 2, 2), R = (5, 5, 5, 2, 2). Similarly we remove a 4 from Q_2 , leading to $Q_1 = (2, 1, 1, 2, 2), Q_2 = (1, 2, 2, 1, 2), R =$ (5, 5, 5, 3, 2). At this point, R is l-eligible and the algorithm terminates. In this simple example, there is only one round, but in general there could be multiple rounds.

Analysis We now analyze the approximation ratio guaranteed by the algorithm. As it turns out, the key factor is to bound the increase in h(R) throughout phase three.

LEMMA 8. In each round of phase three, h(R) increases by at most l - 2.

LEMMA 9. There are at most $h(\ddot{R})$ rounds in phase three.

Based on Lemmas 8 and 9, we prove our main theorem as follows.

THEOREM 3. Our algorithm finds an *l*-approximate solution to the tuple minimization problem.

5.5 Implementation

Our three-phase algorithm can be implemented efficiently using inverted list structures. In this subsection, we present an implementation, which has a worst-case time complexity of $O(s \cdot n)$.

The basic data structure We maintain an array A_i for each QIgroup Q_i throughout the algorithm, as well as an A_R for the set of removed tuples R. Suppose that Q_i has n_i tuples, for i = 1, ..., s. The array A_i has n_i entries. The *j*-th entry, $A_i[j]$, contains a pointer to a list of SA values v such that $h(Q_i, v) = j$. Note that some entries of A_i may be empty. Along with each SA value v, we keep a pointer to a list of tuples in Q_i with this SA value, called the SA set of v. For each A_i , we also maintain p_i , the maximum index j such that $A_i[j]$ is nonempty. In other words, $A_i[p_i]$ always points to the list of pillars of Q_i . We similarly maintain the pillar pointer p_R for A_R . The whole data structure uses linear space and can also be easily initialized in O(n) time.

This data structure supports an update, i.e., moving a tuple from some Q_i to R in constant time. To move a tuple t, we first remove it from its SA set, stored at some $\mathcal{A}_i[j]$. If j = 1, we also delete the SA set; otherwise, we move the SA set from $\mathcal{A}_i[j]$ to $\mathcal{A}_i[j-1]$. Next, we insert t to A_R , and the procedure is symmetric. Finally, we also update p_i and p_R . Note that although p_i may decrease a lot in a single update, the amortized cost of maintaining p_i is O(1), since p_i only moves in one direction, and the total distance it travels is at most n_i .

Phase one Consider the QI-group Q_i with n_i tuples. In phase one, we simply keep removing tuples from the pillar of Q_i , i.e., the first SA set in the list pointed by $\mathcal{A}_i[p_i]$. Since the update cost for each removed tuple is O(1), and we can also easily check if Q_i is *l*-eligible after each update, the running time for this QI-group is $O(n_i)$, implying a total running time of O(n) for phase one.

Phase two To efficiently implement our phase two algorithm, another inverted list C, called the *candidate list*, is required. It is an array of size n. At C[j] we store a list of entries of the form (i, v), one for each alive SA value v in Q_i if h(R, v) = j. That is, the list at C[j] stores (the pointers to) all possible SA sets from which we can remove tuples. C can be initialized in O(n) time. It can also be maintained with O(1) cost after a tuple is inserted to R.

In each iteration of phase two, we pick a pair (i, v) from the list stored at the first non-empty entry $\mathcal{C}[j]$. Next we check if Q_i is fat. If it is we simply remove a tuple from Q_i with SA value v; otherwise we remove a tuple from each of Q_i 's pillars. At the end of the iteration, we check if Q_i is dead. If so we remove all its entries (i, v) from C. Since the cost to remove a tuple is O(1), and there are at most n entries in C, the total cost of phase two is O(n). Phase three The first step of each round in phase three is the standard greedy algorithm for SET COVER, which can be implemented in $O(s \cdot l)$ time [11], since there are s sets and each set has cardinality at most l. In the second step, by using the inverted list A_i , a QI-group Q_i can be handled in time O(l+r), where r is the number of tuples removed from Q_i . To see this, note that every time we apply the rule, we either remove tuples, whose cost can be charged to the O(r) term, or declare that Q_i is dead, whose cost is at most O(l). Since we remove at most n tuples in total, the overall cost of phase three is thus $O(sl \cdot h(\dot{R}) + n)$ as there are at most $h(\dot{R})$ rounds by Lemma 9. Finally, since $h(\dot{R}) \leq n/l$, we conclude that the total cost of phase three is $O(s \cdot l \cdot n/l + n) = O(s \cdot n)$. Note that this is a very pessimistic bound, as the typically number of rounds is much smaller than n/l in practice.

THEOREM 4. Our three-phase algorithm can be implemented in $O(s \cdot n)$ time.

5.6 Discussions

The performance of our algorithm is sensitive to the diversity of QI values in the microdata. If most tuples in the microdata have distinct QI values, the first phase of our algorithm would start with a large number of QI groups that contain less than l tuples; eventually, all tuples in these QI groups will be moved to the set R and suppressed, leading to a significant number of stars in the generalized data. Such degradation of data utility usually occurs when the microdata contains QI attributes with large domains. For example, a micordata table with *Birth Date, Gender*, and *ZIP Code* as the QI attributes would contain a significant number of tuples that have distinct QI values, since both *Birth Date* and *ZIP Code* have sizable domains, and hence, any two tuples are likely to differ on either attribute².

Despite the above drawback, our algorithm can still be useful in some scenarios, due to the following reasons. First, our algorithm

 $^{^2}$ Indeed, a recent study [43] has shown that 87% of the U.S. population can be uniquely identified by their birth dates, genders, and 5-digit ZIP codes.

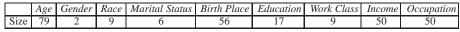


Table 6: Attribute domain sizes

can be applied on datasets with small or median QI domains. Such microdata exists, as many QI attributes in practice, such as *Gender*, *Race, Marital Status, Years of School Attendance*, have domains with cardinalities below 20.

Second, QI attributes with large domains often need to be coarsened (even before generalization is performed) to avoid disclosure of excessively detailed personal information. For example, the *Standards for Privacy of Individually Identifiable Health Information* [12] (issued by the U.S. Department of Health and Human Services) requires that, unless otherwise justified, any personal data to be published should satisfy the following two conditions (in addition to numerous other requirements):

- given any date directly related to an individual (e.g., birth date, admission date, discharge date), only the year of the date is released;
- 2. only the first three digits of any ZIP code are retained.

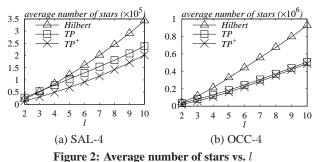
Therefore, given a dataset with QI attributes *Birth Date* and *ZIP Code*, if the publisher is to release the data in a manner that conforms to the above standard, s/he should transform *Birth Date* to *Year of Birth*, and remove all but the initial three digits of any ZIP code. This considerably reduces the domain size of the attributes, making our algorithm applicable on the dataset.

Third, our algorithm can be easily combined with any heuristic suppression algorithm to improve its performance over datasets with diverse QI values. Specifically, given a micordata table, we can first employ our algorithm to obtain (i) a set of QI-groups that contain no stars, and (ii) the residue set R. After that, we can apply any existing heuristic algorithm on R to divide it into smaller QI-groups, thus reducing the number of values that need to be suppressed. Apparently, such a hybrid approach always outperforms our algorithm in star minimization, and hence, it also achieves an approximation ratio of $O(l \cdot d)$.

Last but not least, given a microdata table, we may preprocess it with any single-dimensional generalization method to reduce the cardinalities of the QI domains, and then apply our algorithm on the modified dataset. The preprocessing step method does not need to ensure *l*-diversity: even the *k*-anonymity algorithms [7, 15, 20, 26, 44] can be applied. The amount of generalization imposed in the preprocessing step has an effect on the quality of the *l*-diverse table output by our algorithm. In particular, less generalization leads to large domains of the QI attributes, which, in turn, results in more stars in the *l*-diverse table. On the other hand, when the QI attributes are coarsened to a higher degree during preprocessing, each non-star QI value in the *l*-diverse tale corresponds to a larger sub-domain of the QI attribute, i.e., the published QI values are less accurate. To achieve a good tradeoff between the number of stars and the accuracy of non-star QI values, we may vary the amount of generalization in the preprocessing step, examine the output of our algorithm, and choose the setting that optimizes the utility of the *l*-diverse table. A complete treatment of this issue, however, is beyond the scope of this paper.

6. EXPERIMENTS

This section experimentally evaluates the proposed techniques. Section 6.1 examines the performance of our algorithms in star minimization, and Section 6.2 compares our algorithms with single-dimensional generalization methods. All of our experiments



are performed on a computer with a 3 GHz Pentium IV CPU and 2 GB RAM.

6.1 Star Minimization

Algorithms evaluated The existing *l*-diversity techniques employ either single- or multi-dimensional generalization. We examine the state of the art [15, 16, 27] of these techniques, modify them as suppression algorithms, and choose *Hilbert* [16], the one that achieves the best performance in star minimization, as the baseline with which our algorithms are compared. We denote the three phase algorithm in Section 5.1 as *TP*. We have also implemented a hybrid algorithm, *TP*⁺, which combines both *Hilbert* and *TP*. Specifically, given a microdata \mathcal{T} , *TP*⁺ first invokes *TP* to produce a partition of \mathcal{T} , and then applies *Hilbert* on the residue set *R* (produced by *TP*) to reduce the number of stars in the *l*-diverse table. As discussed in Section 5.6, such a hybrid algorithm also returns an $O(l \cdot d)$ solution for the star minimization problem.

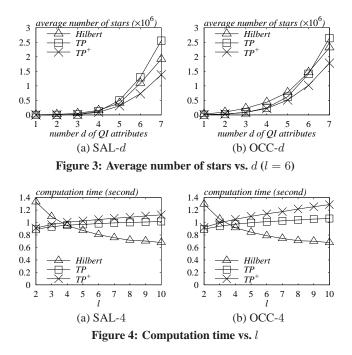
Datasets Following [16, 47], we experiment with two datasets, SAL and OCC, obtained from the *American Community Survey* [37]. Both SAL and OCC contain 600k tuples, each capturing the information about a U.S. adult. Specifically, SAL has a sensitive attribute *Income*, and 6 QI attributes *Age, Gender, Race, Marital Status, Birth Place, Education, Work Class.* OCC contains the same QI attributes as in SAL, but has a different sensitive attribute *Occupation.* Table 6 illustrates the domain size of each attribute.

Based on SAL, we generate 7 sets of microdata, SAL-1, SAL-2, ..., SAL-7. Each table in SAL-*d* ($1 \le d \le 7$) is a projection of SAL on *Income* and *d* QI attributes. As SAL has 7 quasi-identifiers, totally there are $\binom{7}{d}$ microdata tables in SAL-*d*. Similarly, we also construct 7 sets of microdata OCC-*d* ($1 \le d \le 7$) from OCC.

Quality of generalizations In the first set of experiments, we investigate the effect of l on the quality of the generalization produced by each technique. In particular, for any given l, we employ each algorithm to generate l-diverse versions of the microdata in SAL-4 (OCC-4). Then, the performance of an algorithm is gauged by the average number of stars, in the l-diverse generalization it generates for the $\binom{7}{4} = 35$ microdata tables in SAL-4 (OCC-4).

Figure 2 illustrates the average number of stars as a function of l. All algorithms perform better when l decreases, since a smaller l leads to a lower degree of privacy protection, which can be achieved with less generalization. Both TP and TP^+ consistently outperform *Hilbert*. In addition, TP^+ incurs a smaller number of stars than TP in all cases.

Next, we examine the performance of each algorithm, fixing l = 6 and varying the number d of QI attributes in the microdata. Figure 3 shows the average number of stars incurred by each technique, for the tables in SAL-d and OCC-d ($1 \le d \le 7$). The

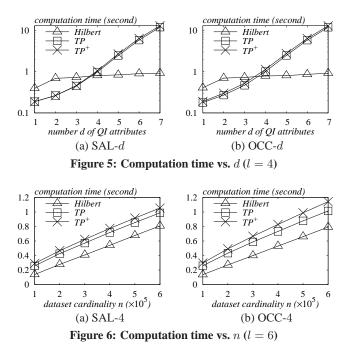


average number of stars increases with d, which is consistent with the analysis in [2] that, all generalization techniques suffer from the curse of dimensionality. On SAL-d (OCC-d), TP outperforms Hilbert when $d \le 4$ ($d \le 6$), but is inferior than Hilbert given a larger d. This is due to the fact that, as d increases, the tuples in the microdata tend to have more diverse QI values, which, as discussed in Section 5.6, renders TP less effective. TP^+ overcomes this drawback by incorporating Hilbert to refine the residue set R, and hence, achieves better data utility than both TP and Hilbert.

Frequency of phase three execution Recall that *TP* consists of three phases. For any positive integer l and any microdata \mathcal{T} with d QI attributes, if *TP* terminates during the first or second phase, the number of stars in the returned generalization is at most $d \cdot (OPT + l - 1)$, where OPT is the minimum number of stars in any *l*-diverse generalization of \mathcal{T} . In contrast, if *TP* terminates after phase three, the resulting generalization is an $(l \cdot d)$ -approximation. Furthermore, the first two phases of *TP* have O(n) time complexity, while the third phase runs in $O(s \cdot n)$ time in the worst case, where *s* is the maximum number of tuples in \mathcal{T} with distinct QI values. Therefore, *TP* performs much better in terms of both information loss and computation time, when it returns generalized tables without invoking phase three.

A natural question is, how often does *TP* execute the third phase? To answer this question, we apply *TP* on each microdata table in SAL-*d* and OCC-*d* ($1 \le d \le 7$) to compute its *l*-diverse ($2 \le l \le 10$) generalization, and examine whether *TP* invokes the third phase. It turns out that, on all 128 tables and for all 9 values of *l*, *TP* terminates before the third phase. In other words, in all our experiments, *TP* (and thus, *TP*⁺) returns O(d) solution to the star minimization problem.

Computation overhead In the following experiments, we compare the efficiency of each algorithm. First, for any $l \in [2, 10]$, we examine the average time required by each technique to generate *l*-diverse versions of the microdata in SAL-*d* (OCC-*d*). Figure 4 illustrates the computation time as a function of *l*. The overhead of *Hilbert* decreases with the increase of *l*, which is also observed in [16]. In contrast, the computation cost of *TP* and *TP*⁺ increases with *l*. To understand this, recall that *TP* works by first dividing the tuples into QI-groups, and then iteratively moving tuples from each



QI-group to the residue set R, until all QI-groups and R become leligible. Given a larger l, TP has to remove more tuples from each QI-group to achieve l-eligibility, resulting in higher computation cost. In turn, this indicates that the residue set R becomes larger, when l increases. Consequently, the running time of TP^+ also increases with l, because TP^+ post-processes the output of TP by invoking *Hilbert* on R, the cost of which increases with the size of R.

Next, we fix l = 6, and investigate the average computation time of each algorithm on the microdata in AGE-*d* (OCC-*d*), varying *d* from 1 to 7. Figure 5 illustrates the results. The computation cost of *TP* increases with *d*. This is because, when *d* is large, *TP* has to employ more generalization on the microdata to achieve *l*-diversity (see Figure 3). As a result, *TP* needs to move a larger number of tuples from the QI-groups to the set *R*, leading to higher processing overhead. Because *TP*⁺ incorporates *TP*, its computation time also increases with *d*. The efficiency of *Hilbert* is insensitive to *d*, which is consistent with the experimental results in [16].

Finally, we study the effect of dataset cardinality n on the computation time of generalization. For each table \mathcal{T} in SAL-4 and OCC-4, we generate various sample sets of \mathcal{T} , with sample size varying from 100k to 600k. After that, we employ each algorithm to compute a 6-diverse generalization of each sample set, and measure the average running time of the algorithm. Figure 6 plots the computation overhead as a function of the dataset cardinality n. The running time of each technique is less than 1.2 seconds even for the largest datasets. The processing cost of *TP* increases linearly with n. This is expected, since (i) *TP* bypasses phase three in all cases, and (ii) the first and second phases of *TP* have linear time complexity. The computation time of *Hilbert* is almost linear, which confirms the analysis in [16] that *Hilbert* runs in $O(n \log n)$ time. Since both *TP* and *Hilbert* scale well with n, *TP*⁺ (as a combination of *TP* and *Hilbert*) also achieves satisfactory scalability.

Summary In terms of data utility, TP^+ significantly outperforms not only TP but also *Hilbert*, the best existing algorithm that can achieve *l*-diversity via suppression. In terms of computation time, *Hilbert* is superior than TP and TP^+ . Nevertheless, as the anonymization of microdata incurs only one-time cost, computational efficiency is not a major concern in data publishing. This makes TP^+ more preferable than *Hilbert* for suppression-based anonymization.

6.2 Comparison with Single-Dimensional Generalization

Having established TP^+ as an excellent suppression-based algorithm, in this section we will move on to compare TP^+ with the single- and multi-dimensional generalization methods. First, we observe that multi-dimensional generalization always guarantees higher data utility than suppression. Specifically, given any table generated by suppression, we may transform it into a multi- \mathcal{T}^* dimensional generalization $\mathcal{T}^{*'}$, by replacing each star on a QI attribute A with a sub-domain of A, such that the sub-domain contains all A values appearing in the QI-group. As each sub-domain captures more accurate information than a star, $T^{*'}$ always incurs less information loss than \mathcal{T}^* . For example, let us consider Table 3, which contains four stars on Age and Education, respectively, and all the stars appear in the first QI-group. We may replace each star on Age with a sub-domain "<50", as it covers the Age values of all tuples in the QI-group (see Table 1). Similarly, each star on Education can be replaced with a sub-domain "Bachelor or above". This results in the multi-dimensional generalization in Table 5, which apparently contains more accurate information than Table 2.

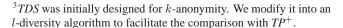
As discussed in Section 2, however, multi-dimensional generalization produces anonymized data that is unusable by off-the-shelf statistical package, whereas suppression does not suffer from this drawback. Consequently, even though multi-dimensional generalization outperforms suppression in terms of data utility, it cannot be chosen over suppression in the scenarios where software support for anonymized data is a concern. Yet, in such scenarios, suppression is not the only applicable anonymization method, as single-dimensional generalization can also generate data that can be directly fed into commercial statistical software. This leads to an interesting question: how does TP^+ compare to the existing singledimensional generalization methods in terms of data utility?

To answer the above question, we implement TDS^3 , the stateof-the-art single-dimensional generalization algorithm proposed in [15], and compare it against TP^+ on the quality of generalization. Following [16, 23], we measure the quality of a generalized table \mathcal{T}^* , by the similarity between the multi-dimensional distribution induced by \mathcal{T}^* and the distribution induced by the microdata \mathcal{T} . To explain this, observe that each tuple in \mathcal{T} can be regarded as a point in a (d+1)-dimensional space Ω , where the *i*-th $(1 \le i \le d)$ dimension corresponds to the *i*-th QI attribute in \mathcal{T} , and the (d+1)th dimensional corresponds to the sensitive attribute. As such, \mathcal{T} can be captured by a probabilistic density function (pdf) f defined on Ω , such that, for any point $p \in \Omega$, f(p) equals the fraction of tuples in \mathcal{T} represented by p.

Similarly, any generalization \mathcal{T}^* of \mathcal{T} defines a pdf f^* on Ω . In particular, if a tuple $t^* \in \mathcal{T}^*$ has a star on an attribute A, we treat $t^*[A]$ as a random variable uniformly distributed in the domain of A; on the other hand, if $t^*[A]$ is a sub-domain of A, we treat $t^*[A]$ as uniformly distributed in the sub-domain. As in [16,23], we gauge the similarity between f and f^* by their *KL-divergence* [25], defined as

$$KL(f, f^*) = \sum_{p \in \Omega} f(p) \cdot \ln \frac{f(p)}{f^*(p)}.$$
(2)

A smaller $KL(f, f^*)$ indicates a higher degree of similarity between f and f^* .



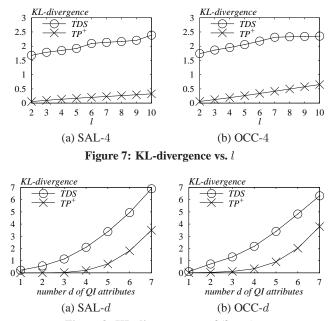


Figure 8: KL-divergence vs. d (l = 6)

In the first set of experiments, we apply TP^+ and TDS on the microdata in SAL-4 and OCC-4, varying *l* from 2 to 10. Figure 7 plots the average KL-divergence incurred by each algorithm as a function of *l*. TP^+ significantly outperforms TDS in all cases. The KL-divergence entailed by TP^+ increases with *l*, which is consistent with the results in Figure 2 that, a larger *l* leads to more stars in the generalized table.

Next, we fix l = 6, and measure the average KL-divergence incurred by TP^+ and TDS in anonymizing the microdata in SALd (OCC-d). Figure 8 illustrates the average KL-divergence as a function of d. Again, the information loss caused by TP^+ is consistently smaller than TDS. The performance of both algorithms degrades with the increase of d, since, as mentioned in Section 6.1, all generalization methods inevitably suffer from the curse of dimensionality.

In summary, TP^+ achieves significantly higher data utility than *TDS*. This makes TP^+ a favorable choice for data publishers who aim to release generalized tables that can be easily analyzed using existing statistical software. Multi-dimensional generalization methods, on the other hand, should be adopted when the users are equipped with their own tools for analyzing complex anonymized data.

7. CONCLUSIONS

The existing work on *l*-diversity focuses on the development of heuristic solutions. In this paper, we present the first theoretical study on the complexity and approximation algorithms of *l*diversity. First, we prove that computing the optimal *l*-diverse generalization is NP-hard, for any $l \geq 3$. After that, we develop an $O(l \cdot d)$ -approximation algorithm for the problem, where *d* denotes the number of QI attributes in the microdata. The effectiveness and efficiency of the proposed technique are verified through extensive experiments.

There exist several promising directions for future work. First, we plan to improve our three phase algorithm, to achieve a better approximation ratio for the star minimization problem. Second, we have only considered categorical domains in this paper, in the future we will try to extend our algorithm to support numerical domains. Finally, it is interesting to investigate the hardness and approximation algorithms for other privacy principles.

Acknowledgment

This work was supported by the Nanyang Technological University under SUG Grant M58020016 and an AcRF Tier 1 Grant, and by the Hong Kong Research Grants Council under DAG Grant 07/08 and GRF Grants 4169/09, 4173/08, and 4161/07.

8. **REFERENCES**

- N. R. Adam and J. C. Wortmann. Security-control methods for statistical databases: A comparative study. ACM Computing Surveys, 21(4):515–556, 1989.
- [2] C. C. Aggarwal. On k-anonymity and the curse of dimensionality. In VLDB, pages 901–909, 2005.
- [3] C. C. Aggarwal and P. S. Yu. A condensation approach to privacy preserving data mining. In *EDBT*, pages 183–199, 2004.
- [4] G. Aggarwal, T. Feder, K. Kenthapadi, S. Khuller, R. Panigrahy, D. Thomas, and A. Zhu. Achieving anonymity via clustering. In *PODS*, pages 153–162, 2006.
- [5] G. Aggarwal, T. Feder, K. Kenthapadi, R. Motwani, R. Panigrahy, D. Thomas, and A. Zhu. Anonymizing tables. In *ICDT*, pages 246–258, 2005.
- [6] R. Agrawal and R. Srikant. Privacy-preserving data mining. In SIGMOD, pages 439–450, 2000.
- [7] R. Bayardo and R. Agrawal. Data privacy through optimal k-anonymization. In *ICDE*, pages 217–228, 2005.
- [8] E. Bertino, C. Bettini, E. Ferrari, and P. Samarati. An access control model supporting periodicity constraints and temporal reasoning. *TODS*, 23(3):231–285, 1998.
- [9] A. Blum, C. Dwork, F. McSherry, and K. Nissim. Practical privacy: the sulq framework. In *PODS*, pages 128–138, 2005.
- [10] B.-C. Chen, R. Ramakrishnan, and K. LeFevre. Privacy skyline: Privacy with multidimensional adversarial knowledge. In *VLDB*, pages 770–781, 2007.
- [11] T. H. Cormen, C. E. Leiserson, R. L. Rivest, and C. Stein. *Introduction to algorithms*. MIT Press, 2001.
- [12] Department of Health and Human Services Office for Civil Rights, USA. Hipaa administrative simplification regulation text. 2006.
- [13] Y. Du, T. Xia, Y. Tao, D. Zhang, and F. Zhu. On multidimensional k-anonymity with local recoding generalization. In *ICDE*, pages 1422–1424, 2007.
- [14] A. V. Evfimievski, J. Gehrke, and R. Srikant. Limiting privacy breaches in privacy preserving data mining. In *PODS*, pages 211–222, 2003.
- [15] B. C. M. Fung, K. Wang, and P. S. Yu. Top-down specialization for information and privacy preservation. In *ICDE*, pages 205–216, 2005.
- [16] G. Ghinita, P. Karras, P. Kalnis, and N. Mamoulis. Fast data anonymization with low information loss. In *VLDB*, pages 758–769, 2007.
- [17] E. Hazan, S. Safra, and O. Schwartz. On the hardness of approximating k-dimensional matching. *Electronic Colloquium on Computational Complexity (ECCC)*, 10(20), 2003.
- [18] A. Hundepool and L. Willenborg. μ- and τ-argus: Software for statistical disclosure control. In *International Seminar on Statistical Confidentiality*, 1996.
- [19] T. Iwuchukwu and J. F. Naughton. K-anonymization as spatial indexing: Toward scalable and incremental anonymization. In *VLDB*, pages 746–757, 2007.
- [20] V. Iyengar. Transforming data to satisfy privacy constraints. In SIGKDD, pages 279–288, 2002.
- [21] W. Jiang and C. Clifton. A secure distributed framework for achieving k-anonymity. *The VLDB Journal*, 15(4):316–333, 2006.
- [22] R. M. Karp. Reducibility among combinatorial problems. R. E. Miller and J. W. Thatcher (editors): Complexity of Computer Computations, pages 85–103, 1972.
- [23] D. Kifer and J. Gehrke. Injecting utility into anonymized datasets. In SIGMOD, pages 217–228, 2006.

- [24] H. Kuhn. The hungarian method for the assignment problem. Naval Res. Logist. Q., 2:83–97, 1955.
- [25] S. Kullback and R. A. Leibler. On information and sufficiency. Annals of Mathematical Statistics, 22:79–86, 2003.
- [26] K. LeFevre, D. J. DeWitt, and R. Ramakrishnan. Incognito: Efficient full-domain k-anonymity. In SIGMOD, pages 49–60, 2005.
- [27] K. LeFevre, D. J. DeWitt, and R. Ramakrishnan. Mondrian multidimensional k-anonymity. In *ICDE*, 2006.
- [28] K. LeFevre, D. J. DeWitt, and R. Ramakrishnan. Workload-aware anonymization. In KDD, pages 277–286, 2006.
- [29] N. Li, T. Li, and S. Venkatasubramanian. t-closeness: Privacy beyond k-anonymity and l-diversity. In *ICDE*, pages 106–115, 2007.
- [30] J. Liu and K. Wang. On optimal anonymization for ℓ^+ -diversity. In *ICDE*, 2010.
- [31] A. Machanavajjhala, J. Gehrke, D. Kifer, and M. Venkitasubramaniam. *l*-diversity: Privacy beyond *k*-anonymity. 1, 2007.
- [32] D. J. Martin, D. Kifer, A. Machanavajjhala, J. Gehrke, and J. Y. Halpern. Worst-case background knowledge for privacy preserving data publishing. In *ICDE*, pages 126–135, 2007.
- [33] A. Meyerson and R. Williams. On the complexity of optimal k-anonymity. In *PODS*, pages 223–228, 2004.
- [34] M. E. Nergiz, M. Atzori, and C. Clifton. Hiding the presence of individuals from shared databases. In *SIGMOD*, pages 665–676, 2007.
- [35] H. Park and K. Shim. Approximate algorithms for k-anonymity. In SIGMOD, pages 67–78, 2007.
- [36] V. Rastogi, S. Hong, and D. Suciu. The boundary between privacy and utility in data publishing. In VLDB, pages 531–542, 2007.
- [37] S. Ruggles, M. Sobek, T. Alexander, C. A. Fitch, R. Goeken, P. K. Hall, M. King, and C. Ronnander. Integrated public use microdata series: Version 3.0 [machine-readable database]. 2004. http://ipums.org.
- [38] P. Samarati. Protecting respondents' identities in microdata release. *TKDE*, 13(6):1010–1027, 2001.
- [39] SAS Institute. SAS/STAT 9.2 User's Guide. SAS Publishing, 1 edition, 2008.
- [40] SPSS Inc. SPSS 16.0 Base User's Guide. SPSS Inc., 2 edition, 2007.
- [41] Stata Corporation. *Stata User's Guide Release 8.0.* Stata Press, 1 edition, 2003.
- [42] L. Sweeney. Datafly: A system for providing anonymity in medical data. In DBSec, pages 356–381, 1997.
- [43] L. Sweeney. k-anonymity: a model for protecting privacy. International Journal on Uncertainty, Fuzziness, and Knowlege-Based Systems, 10(5):557–570, 2002.
- [44] K. Wang, P. S. Yu, and S. Chakraborty. Bottom-up generalization: A data mining solution to privacy protection. In *ICDM*, pages 249–256, 2004.
- [45] R. C.-W. Wong, A. W.-C. Fu, K. Wang, and J. Pei. Minimality attack in privacy preserving data publishing. In *VLDB*, pages 543–554, 2007.
- [46] R. C.-W. Wong, J. Li, A. W.-C. Fu, and K. Wang. (alpha, k)-anonymity: an enhanced k-anonymity model for privacy preserving data publishing. In *SIGKDD*, pages 754–759, 2006.
- [47] X. Xiao and Y. Tao. Anatomy: Simple and effective privacy preservation. In VLDB, pages 139–150, 2006.
- [48] X. Xiao and Y. Tao. Personalized privacy preservation. In SIGMOD, pages 229–240, 2006.
- [49] X. Xiao and Y. Tao. *m*-invariance: Towards privacy preserving re-publication of dynamic datasets. In *SIGMOD*, pages 689–700, 2007.
- [50] X. Xiao, K. Yi, and Y. Tao. The hardness and approximation algorithms for l-diversity. *CoRR*, abs/0912.5426, 2009. http://arxiv.org/abs/0912.5426.
- [51] J. Xu, W. Wang, J. Pei, X. Wang, B. Shi, and A. W.-C. Fu. Utility-based anonymization using local recoding. In *SIGKDD*, pages 785–790, 2006.
- [52] Q. Zhang, N. Koudas, D. Srivastava, and T. Yu. Aggregate query answering on anonymized tables. In *ICDE*, pages 116–125, 2007.